Service-Mining Based on Knowledge and Customer Databases

Yan Li¹, Peng Wen², Hu Wang³, and Chunqiang Gong³

¹ The Department of Mathematics and Computing, ² Faculty of Engineering and Surveying, The University of Southern Queensland, QLD 4350, Australia {liyan, pengwen}@usq.edu.au ³ School of Information System, Wuhan University of Technology, Wuhan, P.R. China {wangh, gcq}@263.net

Abstract. This paper addresses a service-mining technique and applies this technique to improve the services of vehicle service centers. We propose a service-mining system and its data structure to discover the most important services required through analyzing service records, feedback records and the available products. The system can improve the quality of mining automatically by updating mining strategies regularly.

Keywords: Service-mining, Behavior prediction, Vehicle service, Customer Relationship Management.

1 Introduction

Currently, many application systems, such as enterprises resource planning (ERP), customer relationship management (CRM), run in large companies are lack of the capabilities to mine from their database with some special service guidelines to find out the best service opportunity and the best item of service for their customers. Although technologies of data mining provide us ways to find the relevant knowledge from massive data, it is not suitable to those companies who must provide their services regularly and the required services totally depend on the conditions of their products. What we want to achieve in this research is to find a method to predict the best time and the best item of service for customers according to their driving behaviors and the service provided previously [1].

This paper proposes a system framework that discovers the most important services required by analyzing and combining specific products and an expert system with service records and feedback records. Moreover, the system can improve its mining quality by updating strategies regularly.

The rest of the paper is organized as follows. Section 2 describes the structure of the service-mining system (SMS) and Section 3 analyses the method to mining the services based on knowledge and customer databases. Finally, the paper is concluded in Section 4.

2 System Structure and Database

An SMS is a system that predicts a suitable time and an item of service through the driving behaviour of a customer. The predicting comes from the data processed based on customer database. This can be adjusted by the system itself as the new service records are added into customer database. Figure 1 shows the system structure.

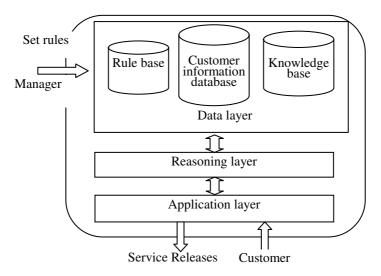


Fig. 1. The structure of SMS

An SMS consists of data layer, reasoning layer and application layer. Data layer is mainly composed of three databases: rule base, customer information and knowledge databases. The function of reasoning layer is to analyze and process the information in the rule base and customer information database using the service-mining model to discover potential service patterns [2], for example, when a part of a customer's vehicle needs to be replaced or checked. The system can inform a customer about a upcoming service within three days to one week in advance. In the meantime, the reasoning layer needs to analyze the service feedback from customers, to update the predicting model and the knowledge in the database with a particular structure [3]. An accurate customer's classification will help the system to predict a customer's driving behavior. Application layer provides user interfaces for different functions, collects customer's feedback, and releases services by means of some digital communications [4], such as e-mail, SMS, telephone, fax, etc.

3 The Service Mining Method

The service mining method involves several components, such as the evaluation of services and prediction of conditions for a service. In this paper, we describe how to predict customer's vehicle mileage and control the quality of services.

3.1 Prediction Model

The prediction model is used to find out what is the most possible time and the most suitable service a service provider can provide to their customers. The time and the service vary depending upon the information of the customers and their vehicles. If two customers own different vehicles, or if they purchase their vehicles at different time, or they have different driving behaviors and road conditions, the service and the time are also totally different. As a service provider has normally more than tens of thousand customers, it is no doubt that they must work on having automatic solutions for their customers if they want to provide them a suitable service in time. Their solutions should be able to update over time. Therefore, a prediction model is essential to determine the two important pieces of information: the service time and the service type.

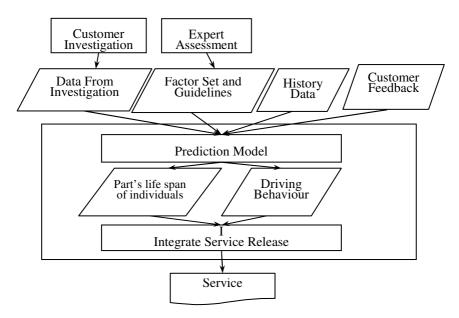


Fig. 2. The process for mining service

The process for mining service as shown in Fig. 2 has the following steps:

- 1. To obtain customer's driving behavior by analyzing the customer feedback information;
- 2. To obtain the most possible life-spans of the vehicle parts for different customers by referring the standard life-spans of the parts and the driving behavior of individual customers.
- 3. To obtain the most possible time a particular part of a vehicle requests to be maintained or replaced according to the result in Step 2 and the vehicle's maintenance history.
- 4. To issue the service suggestion to the service instructor and the customer.

3.2 The Customer Driving Mileage Function

There are many ways to estimate the values of the mileage per day for customers. The simplest way is to use a one-variable linear regression [5]. In the customer service database, a series of service history records for a particular customer can be easily filtered for regression. Every time when a customer sends his vehicle for service, the mileage and the time are recorded. As the relationship of mileage and time represents as a linear function, it is easily to predict that what time a particular part of the customer's vehicle reaches its maintaining or replacing time. Because the function is different from customer to customer, the function for a particular customer needs to be saved in the database for late prediction.

Fig. 3 shows the relationship between mileage and time for four customers whose history records are randomly picked up in our database. The one-variable linear regression algorithm is then applied to the data. The simulation is carried out in Minitab R14.

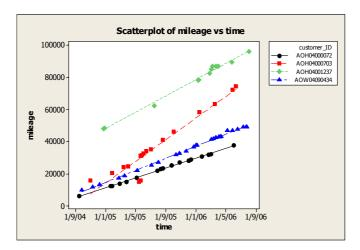


Fig. 3. Scatterplot of mileage vs time

As shown in Fig. 3 the regression lines are different depending on the service history records of individual customers. When some new services are added in, the regression lines are updated automatically.

3.3 To Discover the Comprehensive Factor for All Customers

As mentioned before, all drivers have their special driving experiences. Some of them always drive on the rough surfaces of roads, some like sudden braking. Those driving experiences have the great influences on the part's life span of a vehicle. This is why some drivers have to replace their tyres earlier than others.

It is assumed that there are n factors affecting m parts of a vehicle to different degrees (the standard values are given by experts), however, a customer's driving behavour makes the levels of the influence change. At the very beginning, we set all factors for a customer as value 1. It means that we think the standard values of all

factors are suitable for those new customers because there are no maintenance records in our database available to mining for the purpose of the factor updates. As the new maintenance records are added into database, we can analyze them using our model to adjust the values of the factors for a particular customer.

If *i*, *j*, *k* represent the number of parts, factors, and customers. The comprehensive factor CF_{ki} can be determined by the following equation:

$$CF_{ki} = \frac{\sum_{j=1}^{n} c_{kj} w_{ij}}{\sum_{j=1}^{n} p_{ij} w_{ij}}.$$
(1)

Where, c_{kj} is a parameter based on customer's driving behavior through customer's feedback. w_{ij} is the initial weight value of part *i* under factor *j*. p_{ij} is an index related to the standard life-span of part *i*. *n* is the total parts a service provider is able to serve.

3.4 Integrated Service Release

Integrated service releases use production specifications, sometimes called *if-then* rules. The rules can take various forms, for example, *if* <condition>, *then* <action>. The *'if clause'* consists of a set of conditions. These conditions are much more complex than a symbol or a simple statement. There may be many conditions, all of which must be established as "*true*" in the current state of the machine. And, the *'then clause'* is a sequence of action schema whose variables are bound by the values that are passed from the bindings that have been established in the process of matching the variables that occurred in the *'if clause.'* A typical rule in SMS is as follows:

If $T_i = \frac{L_i}{r} + t_i$, then the service for a customer's vehicle: part *i* needs to be checked

or replaced at the time T_i according to our prediction model. Here, T_i is the date of the next time part *i* will be checked or replaced. L_i means the most possible life-span of part *i* which is predicted by the prediction model. *r* stands for the value of average mileage per day for a particular customer. So, $\frac{L_i}{r}$ represents part's life-span measured

by time. t_i is the date of the last time that part *i* is checked or replaced. By using this approach, it is not difficult to predict which part needs to be checked or replaced and at what time depending on the detailed history service records about a particular vehicle. The service provider has a capability to inform their customers in advance in order to reduce the driving risks of a driver who drives the vehicle but is unaware of his vehicle is under a bad condition.

The typical example is that a customer replaced a tyre at 10 May 2006. According to the questionnaire he fills in, SMS estimates that the tyre he replaces should have an extra 20% mileage longer than its standard life-span according to the SMS analyzing results of the driver's driving behavior. And SMS also predicts that the average mileage of the driver is 74.6 km per day. SMS will then estimate that the date to check the tyre again is about 15 February 2007, and the date to replace the tyre is about 1st April 2007. The system will issue the reminders to the customer in advance.

During this period of time, if there are some new service records being inputted into the database, and if those new records will influence the driving behavior or average mileage/day estimation, SMS will adjust the knowledge database over time, update the service schedule again.

4 Conclusion

In this paper, we proposed and developed an SMS system. By analyzing customer driving history records, we can get the customer's driving behavior first, then, to analyse the life-spans of the parts which are highly affected by customer's driving behaviors. By using the rule-matching, we discover the relationship of the mileage and time for a customer. We discover a more accurate view of service mining for an individual customer. The SMS, therefore, can make decision about: whose vehicle is at what time to have what kind of service. As the model being modified again and again, a more accurate model can be established.

In this system, we identify customer's driving behaviors by analyzing customer feedback records and service records. These behaviors help us to find out the life-spans of vehicle components.

Based on the above method, mining services and self-learning can be achieved. The service mining system, which is based on knowledge and customer databases, can be also applied to CRM. From the service mining to self-improving of service quality, the system implements intellectual services through the whole process automatically. The modeling and prediction of customer behaviors are key factors in the system. It requires continuing efforts to improve the accuracy of models and algorithms.

References

- Song, H., Wang, H.: Digitalization Strategy of Automobile Maintenance Service Enterprises. Journal of Wuhan Technologies (information & management engineering) 26(6), 9–11 (2004) (Chinese)
- Yang, H., Lin, Y., Zeng, T.: Data Analysis of corporate After-Service in Business Selling. Mathematics in Practice and Theory 35(7), 74–83 (2005)
- Michon, J.A.: A critical review of driver behavior models: What do we know, what should we do? In: Schwingr, Evans, L.A. (eds.) Human behavior and Traffic Safety, pp. 487–525. Plenum Press, New York (1985)
- Lian, Y., Fassino, M., Baldasare, P.: Predicting Customer Behavior via Calling Links. In: Proceedings of International Joint Conference on Neural Networks, Motreal, Canada, vol. 4, pp. 2555–2560 (2005)
- 5. Fang, P.: Comment On "Application of After-service Data". Mathematics in Practice and Theory 35(7), 98–105 (2005)
- Mor, E., Minguillon, J.: An empirical evaluation of classifier combination schemes for predicting user navigational behavior. In: ITCC'2003. Information Technology: Coding and Computing [Computers and Communications], Proceedings International Conference, pp. 467–471 (2003)