The relationship between Centaurs and Jupiter Family Comets with implications for K–Pg-type impacts

K.R. Grazier[®],¹* J. Horner² and J.C. Castillo-Rogez^{®3}

¹United States Military Academy, West Point, NY 10996, USA

² Centre for Astrophysics, University of Southern Queensland, Toowoomba, Queensland 4350, Australia
³ Jet Propulsion Laboratory, California Institute of Technology, Pasadena, CA 91109, USA

Accepted 2019 October 7. Received 2019 October 7; in original form 2019 April 30

ABSTRACT

Centaurs – icy bodies orbiting beyond Jupiter and interior to Neptune – are believed to be dynamically related to Jupiter Family Comets (JFCs), which have aphelia near Jupiter's orbit and perihelia in the inner Solar system. Previous dynamical simulations have recreated the Centaur/JFC conversion, but the mechanism behind that process remains poorly described. We have performed a numerical simulation of Centaur analogues that recreates this process, generating a data set detailing over 2.6 million close planet/planetesimal interactions. We explore scenarios stored within that data base and, from those, describe the mechanism by which Centaur objects are converted into JFCs. Because many JFCs have perihelia in the terrestrial planet region, and since Centaurs are constantly resupplied from the Scattered Disc, the JFCs are an ever-present impact threat.

Key words: celestial mechanics - comets: general - minor planets, asteroids: general.

1 BACKGROUND

Over the past decade, a number of studies have brought into question the long-held belief that Jupiter acts to shield the Earth from comet impacts. The work of Wetherill (1994, 1995), who studied the influence of the giant planets in clearing debris from the outer Solar system, is often heralded as the source of the 'Jupiter: the Shield' paradigm and was one of the core tenets of the Rare Earth hypothesis of Ward & Brownlee (2000) who popularized the notion.

Grazier (2016), hereafter G16, revisited Wetherill's work with modern, and orders of magnitude more accurate, numerical methods by simulating the trajectories of 10 000 particles initially situated in the Jupiter/Saturn, Saturn/Uranus, and Uranus/Neptune interplanet gaps. This and other recent studies (e.g. Horner & Jones 2008, 2009; Horner, Jones & Chambers 2010; Lewis, Quinn & Kaib 2013) revealed the story to be significantly more complicated than previously thought. One key outcome of those studies was the confirmation that, rather than acting as an impenetrable shield, Jupiter acts to increase the flux of Earth-threatening asteroids and short-period comets. This is the result of the dual nature of the planet's influence: in addition to accreting objects, or ejecting them from the Solar system entirely, Jupiter can also hurl them into the inner Solar system. The G16 study, as well as other recent studies, also revealed that Saturn has likely played a greater role in delivering material to the asteroid belt and terrestrial planet region than had previously been appreciated (Grazier, Castillo-Rogez &

Sharp 2014; Fernández, Helal & Gallardo 2018; Grazier, Castillo-Rogez & Horner 2018).

One of the mechanisms by which Jupiter increases the terrestrial impact flux is by converting Centaurs into Jupiter Family Comets (JFCs). Centaurs – planetesimals with perihelia exterior to the orbit of Jupiter and aphelia interior to the orbit of Neptune – are widely held to be source of the JFCs (e.g. Levison & Duncan 1997; Horner, Evans & Bailey 2004; Volk & Malhotra 2008). JFCs are low-inclination comets with orbital periods under 20 yr, many of which have aphelia near Jupiter and perihelia in the terrestrial planet region. The main source region of both JFCs and Centaurs is believed to be the Scattered Disc – a belt of planetesimals with semimajor axes between \sim 30 (some would say 33 au; Volk & Malhotra 2008) and \sim 50 au, many of which are Neptune-approaching (e.g. Holman & Wisdom 1993; Duncan & Levison 1997; Volk & Malhotra 2008).

Previous numerical studies have shown that Centaurs and Neptune-approaching trans-Neptunian objects can evolve to encounter Jupiter (e.g. Horner et al. 2004; Horner & Jones 2009; G16). Once delivered to Jupiter's dynamical control, particles can undergo close approaches with Jupiter that radically alter their orbits, placing them on orbits with one of the apses fixed near the orbit of Jupiter. Of most interest are encounter events – that occur with some frequency – where a particle's aphelion is fixed near Jupiter and its perihelion is placed into the Asteroid Belt or terrestrial planet region. Throughout these various studies, there were numerous instances when these simulations recreated the process by which Centaur objects become JFCs. In fact, many studies explored the interrelation between Centaurs and JFCs (e.g. Levison & Duncan

Press on behalf of The Royal Astronomical Society 2019. This work is written by (a) US Government employee(s) and is in the public domain in the US.

^{*} E-mail: kevin_grazier@yahoo.com

1997; Volk & Malhotra 2008; Bailey & Malhotra 2009), but the mechanism by which this conversion occurs remains to be fully described.

In this paper, as well as in a companion study (Grazier et al. 2018; hereafter GCH18), we used techniques inspired by Big Data predictive analytics to mine a data set output by the G16 simulations – but which, prior to now, has been explored only superficially – that contains information describing the details of 2.61 million planet/planetesimal close approach events. In GCH18, we use this information to detail possible planetesimal evolutionary paths in both the late stages of jovian planet formation and the modern Solar system. In this exploration, we use data mined from that data set to construct a model by which Centaurs are converted to JFCs. Then we discuss how that process places planetesimals on trajectories that make them potential Cretaceous–Paleogene (K–Pg)-level impactors – a process that is ongoing.

2 METHODS

G16 recreated much of the simulation work performed by Wetherill (1994, 1995) but with modern, and significantly more accurate, numerical methods (Grazier et al. 2005a, b; G16). One component of G16 was a set of simulations of the orbital evolution of 10 000 particle ensembles originating within the Jupiter/Saturn (JS), Saturn/Uranus (SU), and Uranus/Neptune (UN) interplanet reservoirs for up to 100 Myr. The particles studied therein, with a broad range of initial inclinations and eccentricities but with perihelia exterior to the orbit of Jupiter and aphelia interior to Neptune, would be Centaur analogues at the onset of the simulations.

The Sun and planets interacted gravitationally in the G16 simulations, while planetesimals were treated as massless test particles influenced by only the Sun and jovian planets. GM values for the Sun and jovian planets were extracted from JPL Ephemeris DE 245, while the masses of the dynamically insignificant terrestrial planets were added to that of the Sun.

To propagate planet and particle trajectories, G16 employed a modified 13th-order Störmer multistep integration method (Störmer 1907) that achieves and maintains the error growth limit known as *Brouwer's Law*. Brouwer's Law (Brouwer 1937) prescribes that, if the accuracy of the integration is dictated solely by the random error incurred by performing calculations using a finite number of decimal or bit places, and not by any source of systematic error, then the error in energy will grow as $t^{1/2}$, where *t* is the integration time. Correspondingly, the position error of the planets and planetesimals will grow as $t^{3/2}$. For all simulations in G16, the final system energy error after 100 Myr is $O(10^{-10})$ or less while the position errors of all jovian planets is not more than $O(10^{-4})$ (Neptune) and $O(10^{-3})$ (Jupiter) radians (Grazier et al. 1999; Grazier et al. 2005a, b).

In order to integrate close approaches – events where planetesimals pass close enough to a planet that the planet, not the Sun, is the primary influence on the planetesimal's trajectory – the simulation code may then employ a variable time-step adaptation of the modified Störmer integrator. When the simulation code detects that a planetesimal has entered a planet's gravitational sphere of influence (Danby 1988), given by

$$r_{\rm SOI} = a_{\rm planet} \left(\frac{\rm GM_{\rm planet}}{\rm GM_{\rm sun}}\right)^{2/5},$$

(where r_{SOI} is the radius of the sphere of influence and a_{planet} is the semimajor of axis of the planet involved in the close approach), it stores the ingress time and heliocentric state vectors for the

planetesimal as well as the Sun and planets, and sets a flag to be on the lookout for a specific numerical condition: when the final term of the series that defines the Störmer integrator no longer contributes to the solution of the next coordinates. If and when that condition occurs (which is about 50 per cent of all close approaches), the code is out of its optimal error growth regime, and the close approach code will then modify the integrator time-step. A more detailed examination of the close approach method, and its error growth properties, is detailed in Grazier, Newman & Sharp (2013). When that planetesimal exits the sphere of influence, again, the code stores particle heliocentric state vectors and egress time.

From the state vectors stored at close approach ingress/egress, particle initial and final orbital elements can be calculated as can their changes resulting from the encounter. When particles collide with the Sun, a planet, or when they have been ejected from the Solar system, they are removed from the simulation.

G16 reported previously that planet/planetesimal close approaches within the simulations encompassed the same rich variety of complexity as those that have been documented observationally. While some particles were simply accreted by the planets, or ejected from the Solar system entirely, some became temporarily gravitationally bound to the encountered planet. Some of these captures – known as temporary satellite captures or TSC orbits – lasted decades. Particles were even temporarily captured into orbits around a planet before impacting it in the manner of comet Shoemaker–Levy 9 (e.g. Hammel et al. 1995). These TSCs became the primary focus of this study.

We employed a novel data analysis approach that was reflective of the predictive analytics process that commercial retailers employ in suggestive marketing or that Hollywood studios use to assess moviegoer demographics beyond the traditional 'four quadrant' model (e.g. Labrinidis & Jagadish 2012; Gandomi & Haider 2015). A typical process for a dynamical simulation is usually driven by a testable hypothesis - like the presence, absence, or importance of a phenomenon. Flags or triggered output may be incorporated into the simulation code - or its output analysed using techniques like statistical or Fourier analyses - to yield insight into the existence, relevance, or impact of that phenomenon. On the other hand, the predictive analytics process that we employed begins with two things: a large data set and the assumption that the data contain answers or insights to questions heretofore unasked. This more exploratory approach has proven to be very powerful, revealing new evolutionary pathways for planetesimals, as demonstrated in GCH18 and this study.

We used a series of micro-applications of the scientific method, proceeding much like a forensic investigation: combing through the G16 close approach data set to reveal correlations and phenomena already extant in the output, then seeking to uncover the meaning – often by way of follow-up data mining passes. For example, one might initiate such a study by extracting variables X and Y from a data set to determine if there is a correlation. If there is no correlation, X and Y might then be compared with Z to determine a correlation. If X and Z are correlated, then are both correlated to variable W? In the case of our close approach data base, our starting point equivalent of X, Y, and Z are changes to particle orbital elements as a result of the encounter – changes to semimajor axis (Δa), eccentricity (Δe), and inclination (ΔI) – where W is encounter duration.

This method of data analysis does tend to blur the traditional lines between 'method' and 'results' reporting for the study – with each dive into the data base inspired by the previous. What we lead off with in our results, then, is the trail of breadcrumbs that starts with the dive into our close approach data base, and results in a model that describes how, through close approaches to Jupiter, Centaur objects become JFCs.

3 CLOSE APPROACH STATISTICS AND CORRELATIONS

We first mined our data base of close approaches for changes in orbital elements resulting from all encounters, partitioned by planet and zone of origin. We present a detailed analysis of many of those results in GCH18, while in this study we were initially more interested in correlations between close-approach-induced changes in orbital elements.

We found no interesting correlations for ΔI with Δa or with Δe . Table 1, however, presents an examination of the correlations between changes in semimajor axes and eccentricities across close approaches. For every planet in every zone, an increase/decrease of semimajor axis tends to be associated with a corresponding increase/decrease in eccentricity. We discuss this geometry more in a later section. The difference between the percentages of the encounters where these values are correlated and those where they are anticorrelated is lower for Jupiter than for the other jovian planets.

A related correlation is on display in Table 2, where each entry represents the average duration (in days) for the class of encounter in the corresponding cell in Table 1. The durations for encounters where the resulting Δa and Δe values are anticorrelated tend to be dramatically longer, on average, than those for which they are correlated.

4 EVOLUTIONARY PATHWAYS FROM THE CENTAURS AND SDO TO JUPITER AND THE INNER SOLAR SYSTEM

We chose to explore the (typically) long-duration encounters where Δa and Δe values are anticorrelated. One scenario that could be playing out in these instances is when a planetesimal with aphelion at Saturn and perihelion at Jupiter has a close approach to Jupiter and is redirected. That body would initially have a semimajor axis of 7.39 au, an eccentricity of 0.30, and a period of just over 20 yr. If that planetesimal had an encounter with Jupiter that modified its orbit in such a way that the post-encounter aphelion was fixed near Jupiter and its perihelion in the vicinity of Earth's orbit - if it was converted from a Centaur to an Earth-threatening JFC due to that Jupiter close approach – this would be an anticorrelated encounter. The planetesimal semimajor axis would decrease to 3.4 au, while its eccentricity would increase to 0.68. In the instance where a Centaur's aphelion was near Uranus, and the perihelion at Jupiter (a = 12.2 au; e = 0.57), and that body became a JFC due to a Jupiter close approach, it would still see a decrease in semimajor axis, and increase in eccentricity – and the changes in Δa and Δe anticorrelated. This situation would, certainly, not hold for all Centaurs converted to JFCs, but it does provide a good starting point for inquiry.

Averaged over all encounters, the net particle migration in the G16 simulations was outward, towards the outer Solar system. However, that result is not unexpected, since the eventual fate for most Centaur and cometary objects is ejection from the Solar system (e.g. G16). Before evolving to that end state, however, planetesimals can repeatedly migrate inwards and outwards, and GCH18 followed this behaviour to detail those evolutionary pathways that permit planetesimals to be handed down to Jupiter from the more distant jovian planets, even from the Scattered Disc. GCH18 also revealed that this process typically requires many close planetary approaches, oftentimes to the same planet, in order for a planetesimal to migrate inwards to Jupiter.

Once particles encounter Jupiter, the simulations reveal that they are often redirected to the inner Solar system. Fig. 1, a subset of fig. 5(b) from G16, displays the perihelion versus aphelion for every particle that passed within 1.5 au over the entire suite of the 100 Myr full-mass simulations. The majority of particles that passed through the inner Solar system in the simulations had orbital periods less than 20 yr, and if we apply the traditional definition, these objects would reside on JFC orbits. The marked similarities between all three panels of Fig. 1 suggest that most of the particles that passed interior to 1.5 au did so due to a common mechanism, irrespective of their zone of origin.

The 'V' shape structure of each panel of Fig. 1, with the apex of each 'V' falling in the vicinity of Q = 5 au immediately suggests that the mechanism that creates JFCs requires a closer approach to Jupiter. The plots, particularly the SU and UN zone plots, shared hints of a second superposed 'V' whose apex fell in the vicinity of Q = 10 au, suggesting that interactions with Saturn likely contribute to the flux of particles through the terrestrial planet region as well. Grazier et al. (2014) found similar for Centaurs delivered to the outer Asteroid Belt. This offers a hint that the mechanism that creates JFCs also occurs at Saturn.

5 PLANETESIMAL ORBIT MODIFICATIONS DUE TO CLOSE APPROACHES

Table 1 shows that, in our simulations, most planet/planetesimal encounters cause Δa and Δe to change in a coordinated way – either with both increasing or both decreasing – and Table 2 reveals that encounters of this nature are typically brief. In essence, for most particles in these simulations, close approaches to Jupiter are of the hyperbolic single-pass variety.

While some of these encounters certainly owed their brevity to a trajectory skirting the periphery of Jupiter's sphere of influence, not surprisingly, Fig. 2 suggests that most of them owe their short durations to a high initial relative encounter velocity. Displayed in Fig. 2, for all jovian planet close approaches for particles originating in all zones, is the total encounter duration versus the relative planet/planetesimal velocity at the beginning of encounter – when the planetesimal initially enters the gravitational sphere of influence (Danby 1988). Also, there was a general inverse relationship where higher initial relative velocities typically resulted in shorter encounters, which is intuitive. It was also unsurprising that Jupiter encounters spanned a wider range of relative velocities than those for the other planets – this is simply the result of Jupiter being the innermost jovian: the closer an object to the Sun, the faster it moves, as do planetesimals passing nearby.

An example of a hyperbolic single-pass encounter, as well as its influence on the planetesimal's trajectory, is depicted in Fig. 3. This encounter geometry is much like those used by spacecraft navigators for gravity assists. The vector diagram beneath reveals how the inbound (v_{in}) and outbound (v_{out}) velocity vectors are equal in magnitude in the planetocentric frame due to conservation of energy, but when translated into the heliocentric frame by adding v_p (yielding v_{HI} and v_{HO}), the heliocentric velocity vector changes direction, and increases in magnitude – as does the planetesimal's kinetic energy. As a result, the planetesimal's orbit experiences an increase in semimajor axis and eccentricity – and, given the proper geometry, may be boosted into a Solar system escape trajectory.

Table 1. Percentage (in per cent) correlations between changes in semimajor axes and eccentricity for encounters with each planet, sorted by simulation. Tabulated vertically are increases/decreases in semimajor axis; tabulated horizontally are changes in eccentricity. For example, for encounters with Jupiter in the JS simulations, 28 per cent of the particles that had an increase in semimajor axis also had an increased eccentricity. For encounters with Neptune in the UN simulations, 18 per cent of the particles had a decrease in semimajor axis with an increase in eccentricity.

	$\Delta a / \Delta e$	JS		SU		UN	
		inc	dec	inc	dec	inc	dec
Jupiter	inc	28	22	28	22	28	22
	dec	23	27	23	27	23	27
Saturn	inc	40	10	40	10	42	08
	dec	13	37	13	37	11	38
Uranus	inc	32	17	32	17	37	11
	dec	18	33	18	33	14	38
Neptune	inc	31	18	31	18	32	16
	dec	19	32	19	32	18	33

Table 2. Average durations in days for the encounter scenarios tabulated in Table 1. For example (using the same cells as in the previous example), for encounters with Jupiter in the JS simulations, the particles that had an increase in semimajor axis and also had an increased eccentricity had an average encounter duration of 134 d. For encounters with Neptune in the UN simulations, the particles that had a decrease in semimajor axis with an increase in eccentricity had an average encounter duration of 44 899 d.

		JS		SU		UN	
		inc	dec	inc	dec	inc	dec
Jupiter	inc	134	523	2657	4413	2597	4195
	dec	477	135	4489	2668	4379	2564
Saturn	inc	146	475	3015	14 946	2416	16 592
	dec	510	152	16281	2920	18 022	2275
Uranus	inc	192	326	6713	14 408	5755	22 231
	dec	323	200	15124	7131	25 296	5406
Neptune	inc	470	635	12892	27 1 20	17952	40 5 58
	dec	601	537	27 626	12864	44 899	17782

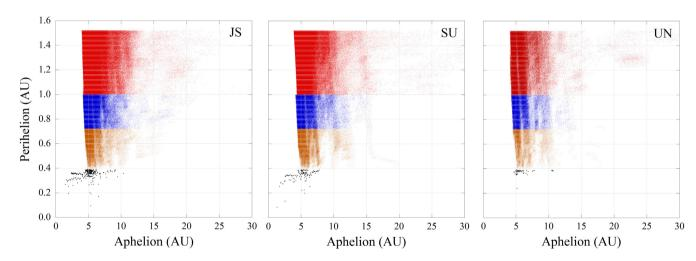


Figure 1. Aphelion distance versus perihelion distance for particles passing through the inner Solar system (q < 1.5 au) in full-mass simulations. Red points are for orbits where the perihelia fell interior to Mars, but exterior to Earth. Blue points are for orbits that passed interior to Earth, orange points are Venus-crossers, and black points are for objects that passed interior to Mercury. Figure is a replot/rescale of a subset of the information presented in fig. 5(b) from G16.

This geometry is likely the 'inverse' of the model presented in this paper that causes Centaurs to become JFCs and is the process that converts a JFC to a Centaur – or can send either into the Scattered Disc – and is discussed in greater detail in GCH18.

Together, Tables 1, 2, and Fig. 3 re-establish the old spacecraft navigator's rule of thumb for gravity assists: 'Pass behind to gain; pass ahead to lose.' A close hyperbolic flyby to a planet on the side opposite its velocity vector will produce an increase in heliocentric

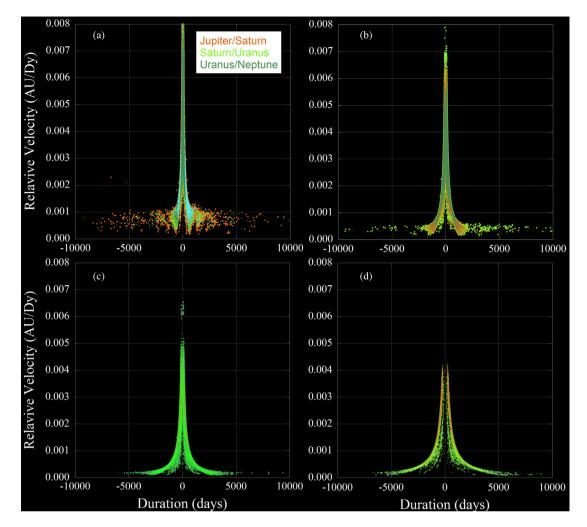


Figure 2. Encounter duration in days versus planetesimal/planet relative velocity at the onset of a close approach – the instant the particle enters a gravitational sphere of influence. Panel (A) represents encounters with Jupiter, B is Saturn, C is Uranus, D is Neptune. The plot displays encounters with particles originating in the JS (orange), SU (green/yellow), and UN (green/blue) zones. Negative duration values represent retrograde close approaches. Cyan points in Panel (A) represent events where a Centaur was converted to a JFC with an aphelion Q < = 5.2 au and perihelion q < = 3.3 au.

energy, semimajor axis, and eccentricity. A passage ahead of the planet in its orbit produces a decrease in heliocentric energy and semimajor axis.

Fig. 2 shows the degree to which Jupiter can capture particles into lengthy encounters – often spanning decades – irrespective of their reservoir or origin in the simulations. Jupiter also pulls particles into long-term encounters over a much wider range of ingress velocities than the other jovian planets as well, and this is another topic discussed in greater detail in GCH18.

We mined the G16 data base for encounters where the ingress particle trajectory had a perihelion greater than 5.2 au (Jupiter's semimajor axis distance). Within the selected collection of encounters, we then searched for those encounters where the particle's post-encounter aphelion was less than Jupiter's semimajor axis, and its perihelion was less than 3.3 au (the outer boundary of the Asteroid Belt). Although this represents a moderately constrained set of parameters defining a Centaur to JFC conversion, plotted in cyan in panel (A) of Fig. 2 are 1994 instances that meet these criteria. Included in this number were particles that began the simulations in the JS, SU, and UN reservoirs. This result confirms that Jupiter encounters can create JFCs from Centaurs. Jupiter's ability to capture bodies into long-term captures over a wide range of approach velocities implies that conversions can occur largely independent of initial starting zone and largely decoupled from evolutionary history, and the similarities in all three panels of Fig. 1 point to a common mechanism.

6 A MODEL FOR CENTAUR/JFC CONVERSION

Given the results presented in Table 2 and Fig. 3, it is a reasonable expectation that the encounters that place Centaurs on JFC orbits should have lengthy durations. A lower bound estimate for the duration of a simple planetesimal encounter with Jupiter starts by assuming an initial planet/planetesimal encounter velocity of 3.31×10^{-3} au Dy⁻¹, which is the average initial velocity calculated across nearly half a million Jupiter encounters. If we assume a straight path through Jupiter's sphere of influence – where r_{SOI} is approximately 0.322 au, and assuming no acceleration or curvature – the duration of that passage would be just under 195 d. For an upper bound, we take the duration of one complete planetesimal orbit around Jupiter at the periphery of its sphere of influence: just under 2164 d (approximately 6 yr). Fig. 2 reveals that the simulations replicated hundreds of encounters greater than our upper bound, and tens of thousands significantly greater than the lower.

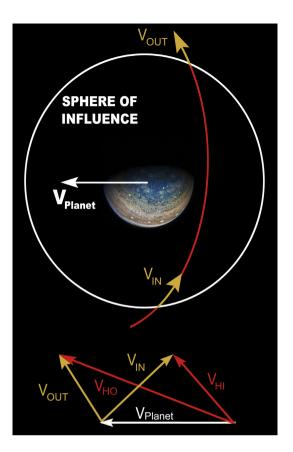


Figure 3. The geometry of a gravity assist trajectory – one that increases both a planetesimal's semimajor axis and eccentricity. The reference frame is sun-centred ecliptic: a rotating frame with the planet–Sun line is presumed to lie on the -y-axis. The vector diagram beneath shows that although the magnitudes of the inbound (v_{in}) and outbound (v_{out}) planet/planetesimal relative velocity vectors are equal, when translated into the heliocentric frame by adding the velocity of the planet (yielding v_{HI} and v_{HO}) the velocity vector changes direction and increases in magnitude. Image Credit: NASA/JPL-Caltech/SwRI/MSSS.

Table 2 shows that the encounter durations when Δa and Δe are anticorrelated typically span much longer durations than our 195 d lower bound. Often, especially for particles originating in the Saturn/Uranus and Uranus/Neptune reservoirs, the average encounter duration spans years, and is substantially longer than the 2164-d period of a particle orbiting at the periphery of Jupiter's sphere of influence.

Such results reproduce a situation observed for objects encountering Jupiter on several occasions over the last century. Rickman & Malmort (1981) studied the temporary capture of comet 82P/Gehrels 3 by Jupiter through the middle of the 20th Century, and Tancredi, Lindgren & Rickman (1990) studied similar behaviour for comet 111P/Helin-Roman-Crockett which was captured into a temporary orbit by Jupiter in 1973 December, spent the next $11\frac{1}{2}$ years in a TSC, and will be recaptured in the year 2075. The most dramatic illustration of such a temporary capture event came during the early 1990s, with the disruption of comet Shoemaker-Levy 9 by Jupiter, and its subsequent collision with that planet. In investigating the evolution of the comet prior to its discovery, Chodas & Yeomans (1996) reported that comet Shoemaker-Levy 9, which was tidally disrupted by Jupiter in 1992 (with the fragments impacting that planet in 1994), was likely captured into orbit around that planet in the year 1929 with an uncertainty \pm 9 yr.

Although our code has reproduced Shoemaker–Levy 9-like captures with subsequent impacts, the more common scenario is that the captured particle eventually exits Jupiter's sphere of influence after its tenure as a temporary satellite of the giant planet. The durations displayed in Table 1 and Fig. 2, in comparison to our estimated lower and upper bounds, are diagnostic of trajectories with a high degree of deflection – or even long-term TSC orbits – and these longer encounters often produce anticorrelated Δa and Δe post-encounter.

An encounter producing a decrease in semimajor axis with a corresponding increase in eccentricity becomes more likely when all close approach egress vectors are possible. In the instances of long-duration encounters – with correspondingly large deflections in trajectory – Fig. 4 indicates that what is of prime significance in converting a Centaur into a JFC is the jovicentric orientation of the planetesimal's velocity vector as it exits the planet's gravitational sphere of influence.

Fig. 4 shows Jupiter sphere of influence ingress and egress information for all of the cyan points in Fig. 2, with the three panels representing particles originating in the JS, SU, and UN zones. The reference frame is Sun-centred ecliptic: a rotating reference frame with the Sun always positioned at 0°. Black points represent ingress points for Centaurs that left the encounter as JFCs, and the radial units are in multiples of r_{SOI} , the radius of Jupiter's sphere of influence. Using the same criteria as for the Centaurto-JFC transitions plotted in cyan in Fig. 2, ingress trajectories were constrained to having perihelia exterior to 5.2 au. The small number of points sunward of the 90°-270° line represent events where the particle began the encounter near Jupiter's aphelion but, given the constraints on what defines a Centaur/JFC conversion in this instance, it is expected that most egress points are between 90° and 270°. Further, it is expected that most of these points would lie between 90° and 180° as particles, handed down from more distant jovian planets overtake Jupiter near their perihelion - explaining the qualitative similarities in all three panels.

The red vectors represent egress geometry information for encounters that converted Centaurs to JFCs. The length of each red vector represents the number of particles exiting Jupiter's sphere of influence – as the centreline of 10° bins, with the lengths corresponding to the number of particles that left Jupiter's sphere of influence with aphelia $Q \leftarrow 5.2$ au, and q < = 3.3 au (normalized to 1.0). The egress plots in all three panels of Fig. 4 are qualitatively similar, which not only implies that egress geometry dictates what high-deflection or temporary capture encounter result in newly formed JFCs, this similarity in the three plots also explains the similarity of all three panels of Fig. 1.

Based upon the data presented in Fig. 4, Fig. 5 depicts a typical Centaur/JFC conversion encounter. The planetesimal overtakes and encounters Jupiter at, or near, perihelion. After a high-deflection encounter, or even several temporary capture orbits, the planetesimal exits Jupiter's sphere of influence with a jovicentric velocity vector antiparallel to Jupiter's, but with a heliocentric velocity vector parallel to Jupiter's, having *q* significantly smaller in magnitude than v_{planet} .

Similar to Fig. 3, the vector diagram in Fig. 5 reveals how the inbound (v_{in}) and outbound (v_{out}) velocity vectors are equal in magnitude in the planetocentric frame, but when translated into the heliocentric frame by adding v_p (yielding v_{HI} and v_{HO}), the heliocentric velocity vector, orbital kinetic energy and, hence, semimajor axis all decrease dramatically. Depending upon the magnitude and direction of v_{HO} , the eccentricity is likely to increase. Irrespective

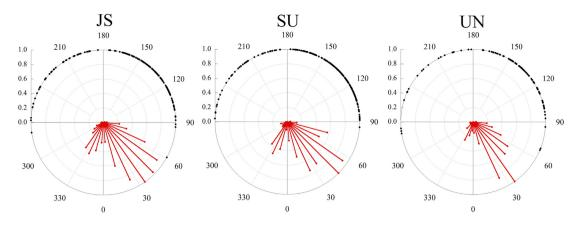


Figure 4. Mined geometries of the Centaur-to-JFC conversion process. Plotted in the three panels below – one for each planetesimal reservoir – are geometries for close approach events where particles enter into Jupiter's sphere of influence having perihelia greater than or equal to 5.2 au, and exit having aphelia less than or equal to 5.2 au, and perihelia less than 3.5 au. The radial units are in multiples of the radius of Jupiter's dynamical sphere of influence, and the reference frame is sun-centred ecliptic, with 0° representing the Jupiter–Sun line. Black points indicate close approach ingress positions. Red radial lines depict egress geometry with each line representing the number of particles in 10° bins, plotted along the centreline of each bin, and are normalized to 1.0.

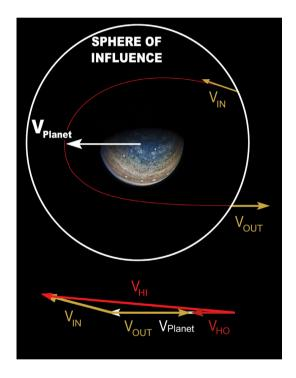


Figure 5. An idealized illustration of the process by which a Centaur is converted into a JFC, based upon the output displayed in Fig. 4. The planetesimal encounters Jupiter's sphere of influence at, or near, perihelion, undergoes a high-deflection encounter – or even a long-term temporary capture, performing at least one full orbit of Jupiter – and exits as shown. In the vector diagram describing the encounter beneath, particles near their perihelion would overtake Jupiter, and would be moving nearly parallel to Jupiter upon exit from the close approach, but much slower in the heliocentric frame. This fixes the point where the particle leaves Jupiter's sphere of influence as the particle's new aphelion. The vector diagram beneath shows how $v_{\rm HI} < v_{\rm HO}$, leaving the particle in a more tightly bound orbit (or $\Delta a < 0$). Image Credit: NASA/JPL-Caltech/SwRI/MSSS.

of where the particle entered Jupiter's sphere of influence, if the particle leaves the encounter with v_{out} antiparallel to v_{planet} , the particle would have a heliocentric velocity significantly less than Jupiter's and would subsequently fall sunwards. The egress point

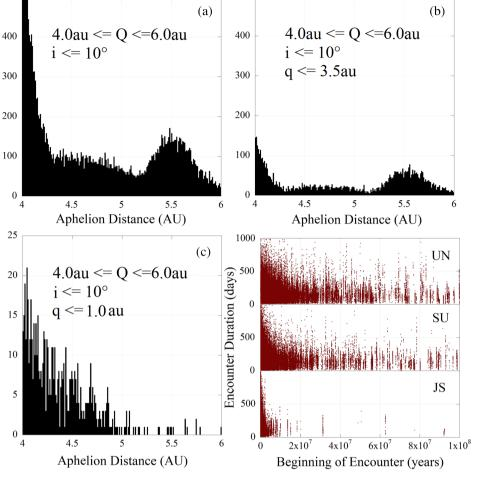
would be the new aphelion – and the particle left, consequently, in a JFC orbit. Clearly, planetesimals would be on JFC orbits for a range of geometries (roughly) centred on the orientation of v_{out} , meaning that Fig. 4 depicts an idealized instance of a Centaur/JFC conversion.

The model predicts that conversions will tend to occur after highdeflection or TSC encounters and would have lengthy encounter durations. The average duration for all 677 000 encounters plotted in Panel (A) of Fig. 2 is 253 d. The average duration for cyan points – where the encounter created a JFC – is 444 d (445 for particles from the JS zone, 454 for SU, and 421 for UN). There were also very lengthy TSCs that became JFCs: for the longest JS particle encounters, the particle was within Jupiter's sphere of influence for 8505 d, or just over 23 yr. For SU and UN zone particles, those values are 11950 (32.7 yr) and 15431 (42.2 yr), respectively.

The conversion geometries depicted in Figs 4 and 5 suggest that the requisite egress geometry would be more difficult to achieve for particles on retrograde orbits relative to Jupiter. For all events meeting our conversion criteria, 385, or 19.3 per cent, were for retrograde orbits (210 of 1047 for JS zone particles, 112 of 627 for SU, 63 out of 320 for UN).

One can envision that if a retrograde Centaur entered the jovian sphere of influence near the egress vector's antipode, it could exit at the proper location and with the proper velocity vector orientation to become a JFC after performing a hyperbolic single-pass encounter. In this scenario, it is a reasonable expectation that retrograde conversions would occur following significantly shorter encounter durations than for prograde conversions. The average duration of all retrograde conversions was 183 d – with the longest duration encounter that created a JFC being 804 d less than 1/10th of the longer prograde conversion – while the average prograde conversion was 474 d.

In a search for forensic evidence of this process, panels (A), (B), and (C) of Fig. 6 display histograms of low-inclination Solar system objects with perihelia between 4.0 and 6.0 au in 0.05 au bins, extracted from the JPL *HORIZONS* data base. In panel (A), inclinations are constrained to objects with $i < = 10^{\circ}$. Panel (B) had the same parameters as panel (A), except all objects have perihelia distances q < = 3.5 au. Panel (C) has the same constraints as panel (B), except all objects are Earth-crossers. All three panels show



500

Figure 6. Panels (A), (B), and (C) are histograms showing the number of Solar system objects with aphelia falling between 4.0 and 6.0au in 0.05 au bins as well as the displayed constraints. Panel (D) is taken from GCH18 and shows the duration as a function of simulation time for all Jupiter close approaches in the G16 data set.

slight upticks in the populations at 5.1 au – the location where objects conforming to our model should have their aphelia – but none are of a compelling magnitude.

500

Number of Objects

Number of Objects

Two conclusions from GCH18 reveal why objects that were placed in JFC orbits by our proposed mechanism might migrate out of orbits for very short durations: when a planetesimal has a close approach to a planet, the most likely object for its next close approach is with that same planet again, and planetesimals tend to have rapid series of close approaches with that same planet until the orbit is modified such that it no longer encounters that planet. These points are reflected in the fourth panel of Fig. 6, which is a portion of fig 1 from GCH18. This plot displays the duration as a function of simulation time for all JS, SU, and UN particle Jupiter encounters, and the apparent vertical structure reveals that these rapid successions of encounters occur often.

Öpik (1971) believed that any apparent clustering of aphelia in comet families was due to observational bias, but our simulations suggest an alternative scenario. The peak at 5.5 au in panels (A), (B), and (C) of Fig. 6 corresponds to the heliocentric distance where objects placed on JFC orbits as a result of retrograde Jupiter encounters would have their aphelia. This could be an attractor for planetesimals following a succession of Jupiter encounters. An exploration of this concentration would be worthy of further study. The clustering of aphelia near 5.5 au also lies towards the inner edge of the 'Gateway' region defined by Sarid et al. (2019). Whether this region represents a dynamical waypoint for objects evolving into JFC orbits, or a state into which objects evolve once already in JFC orbits, would also be worthy of further study.

7 CONVERTING CENTAURS TO JOVIAN PLANET FAMILY COMETS

The simulations described in G16 suggest that Saturn, like Jupiter, is capable of 'grabbing' the aphelion of a particle, and then placing it into an orbit with its aphelion near Saturn and a perihelion interior to Jupiter, perhaps even in the Asteroid Belt or terrestrial planet region. Similar to Fig. 3, Fig. 7 shows all instances where particles (black dots) entered Saturn's sphere of influence with q > = 5.2 au, and Q < = 30 au, and egress geometry information in 10° bins for all particles that left the encounter with an aphelion Q < = 9.56 au (Saturn's semimajor axis), and q < = 5.2 au.

Since the scenarios explored in Fig. 7 are slightly different from those for Fig. 4, the plots appear qualitatively different. In Fig. 4, the definition of what constitutes a Centaur implies that the vast majority of objects approach Jupiter in the antisunward direction. In the case of Fig. 7, Centaur objects can approach Saturn's sphere of influence isotropically. The ingress points in the simulations are not

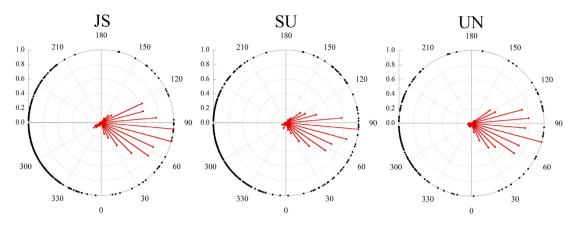


Figure 7. Ingress/egress geometries for all three simulation zones for close approach events where particles enter into Saturn's sphere of influence having perihelia greater than or equal to 5.2 au, and exit having aphelia less than or equal to 9.6 au, and perihelia less than 5.2 au. The radial units are in multiples of the radius of Saturn's dynamical sphere of influence, and the reference frame is Sun-centred ecliptic, with 0° representing the Saturn–Sun line. Black points indicate close approach ingress positions. Red radial lines depict egress geometry with each line representing the number of particles in 10° bins, plotted along the centreline of each bin, and are normalized to 1.0.

isotropic, however, because most points that encountered Saturn in this scenario were boosted out to the vicinity of Saturn by an encounter with Jupiter, were near their aphelia, and were overtaken by Saturn by differential Keplerian motion. This explains why the majority of encounters began in the $270^{\circ}-0^{\circ}$ quadrant.

Statistics mined in GCH18 revealed that although particles were moving prograde relative to the Sun, roughly half were retrograde in the planetocentric frame. Due to the different range of ingress geometries for Saturn encounters in Fig. 7 compared to those in Fig. 4, more of the encounters in Fig. 7 were retrograde relative to Saturn. This pulled the most common egress geometries for particles in this scenario to higher angles relative to the Saturn–Sun line.

Because Saturn has less than 1/3 the mass of Jupiter, it does not attract planetesimals into long-term TSC orbits as readily. Consequently, the encounter durations were correspondingly shorter. The longest encounter that resulted in a particle having its aphelion fixed at Saturn, with a perihelion interior to Jupiter, was approximately 2 yr for particles originating in all zones (1.96 yr for JS, 2.15 for SU, 2.10 for UN).

If life imitates simulation, this predicts the existence of a collection of 'Saturn Family Comets'. Table 3 lists 19 such objects from the JPL *Horizons* Data base. While two of the objects, with perihelia exterior to Jupiter, would be properly classified as Centaurs, the remainder are the simulation-predicted Saturn Family Comets (hereafter SFCs).

The existence of close approaches having lengthy durations shown in Fig. 2, panels (C) and (D) – for encounters with Uranus and Neptune – also suggests that the ice giants are able to inject Centaurs into Uranus Family Comet (UFC) and Neptune Family Comet (NFC) orbits. Table 3 displays the orbital properties of outer Solar system objects from the JPL *Horizons* data base that have aphelia within one sphere of influence's distance from the orbits of each of the outermost planets, and perihelia interior to the next innermost planet. Very few of these objects have perihelia interior to the Asteroid Belt. In fact, most have perihelia exterior to Jupiter, and would still be classified as Centaurs. Those that plunge into the inner Solar system, crossing the realm of Jupiter and Saturn, are certain to be perturbed out of these orbits on short time-scales. Nevertheless, the bodies listed as candidate UFCs and NFCs in Table 3 may have evolved into their present orbits through the close approach geometry we describe above. By creating Centaurs that cross the orbits of interior jovian planets, this mechanism explains how planetesimals are handed down from the SU and UN zones to Jupiter to turn into JFCs, thus explaining the similarity of all three panels in Fig. 1.

Although Saturn, Uranus, and Neptune Family Comets are not terms in the present comet classification nomenclature, Wilson (1909) used these terms at the dawn of the 20th Century. The usage in that instance referred more to the jovian planet to which a cometary object passed closest and not to the body that, through dynamical interaction, placed the comet on its current trajectory – typically with one of the apses fixed at that planet's orbit.

The points forming the *x*-axis tails of increasingly long encounter durations in Fig. 2 span a significantly greater range of initial relative velocities for Jupiter than for the other jovian planets – discussed in greater detail in GCH18. This means that for encounters over a range of initial relative velocities, Jupiter can still capture particles into long-duration orbits: large deflections or temporary captures. This reveals the strength of Jupiter's gravitational influence in comparison to the other jovian planets and helps to demonstrate the dominant role the giant planet plays in directing cometary bodies to the inner Solar system – as evidenced by the large JFC population.

8 THE ROAD TO BECOMING K-PG-LIKE IMPACTORS

Duncan & Levison (1997) found that Edgeworth–Kuiper Belt objects initially on Neptune-approaching orbits can evolve into JFCs and estimated that one of these becomes Earth-threatening roughly every 13 Myr. Our result is more general and not confined to objects that are initially Neptune-approaching. Horner et al. (2004) similarly found that some Centaurs can become short-period comets and potential terrestrial planet impactors.

GCH18 concludes that Centaurs and SDOs can interchange dynamical families many times over the age of the Solar system and do not appear to be dynamically distinct populations. GCH18 also details dynamical pathways that allow distant Centaurs and SDOs to migrate into orbits that approach Jupiter and Saturn. Although Alvarez et al. (1980) hypothesized that the impact at the K–Pg (then K–T) boundary that led to the extinction of 75 per cent of

Table 3. Jovian Family Comets: candidate SFCs, UFCs, and NFCs. Entries from the JPL *Horizons* data base of objects with aphelia near the orbit of Saturn (within the radius of Saturn's gravitational sphere of influence). The objects P/2005 S2 (Skiff) and 2016 EX would be classified as Centaurs, but the remainder of the objects, with perihelia in the inner Solar system, could be considered 'Saturn Family Comets'.

Saturn Family Centaurs/Comets									
Full name	a	е	q	Q	i				
271P/van Houten–Lemmon	6.97	0.390	4.25	9.69	6.86				
P/2001 H5 (NEAT)	5.99	0.600	2.40	9.59	8.40				
P/2005 S2 (Skiff)	7.96	0.197	6.40	9.53	3.14				
P/2008 L2 (Hill)	6.00	0.614	2.32	9.68	25.86				
(2009 DP2)	6.68	0.422	3.86	9.50	27.01				
P/2010 WK (LINEAR)	5.73	0.692	1.77	9.70	11.48				
(2011 RC17)	6.29	0.536	2.92	9.65	11.33				
(2011 SQ249)	6.61	0.453	3.62	9.60	16.68				
P/2013 T1 (PANSTARRS)	5.87	0.623	2.21	9.52	24.21				
(2015 BW524)	7.14	0.330	4.78	9.49	9.23				
P/2015 PD229 (Cameron-ISON)	7.18	0.327	4.83	9.52	2.03				
P/2015 P4 (PANSTARRS)	6.07	0.584	2.53	9.62	8.71				
C/2015 R1 (PANSTARRS)	5.90	0.633	2.17	9.63	22.67				
(2016 AF67)	6.91	0.400	4.15	9.67	15.27				
494 158 (2016 EX)	7.77	0.231	5.98	9.57	6.28				
Candidate Uranus Family Centaurs/Comets									
Full name	а	е	q	Q	i				
2008 FC76	14.66	0.307	10.17	19.16	27.15				
2004 CJ39	12.88	0.477	6.73	19.02	3.61				
2012 GM12	17.19	0.102	15.43	18.94	12.57				
2014 KR101	14.79	0.285	10.57	19.02	9.12				
2015 BG518	14.67	0.307	10.17	19.17	1.82				
166P	13.88	0.383	8.56	19.20	15.37				
Candidate Neptune Family Centaurs/Comets									
Full name	а	е	q	Q	i				
330836 Orius (2009 HW77)	21.57	0.421	12.49	30.65	17.86				
427507 (2002 DH5)	22.14	0.365	14.05	30.23	22.46				
463663 (2014 HY123)	18.82	0.629	6.98	30.67	13.93				
2003 QD112	18.97	0.583	7.91	30.04	14.51				
2007 TJ422	19.46	0.527	9.20	29.72	2.91				
2010 LO33	23.02	0.317	15.72	30.32	17.84				
2012 PD26	20.35	0.505	10.08	30.62	7.70				
2013 EZ27	19.73	0.550	8.87	30.58	14.61				
2013 LG29	16.93	0.790	3.55	30.31	15.40				
2015 BD518	23.38	0.304	16.28	30.49	17.17				
2016 GC241	21.74	0.365	13.81	29.66	4.19				
C/2002 A1 (LINEAR)	17.16	0.725	4.71	29.60	14.05				
C/2002 A2 (LINEAR)	17.19	0.726	4.71	29.67	14.05				
C/2017 U5 (PANSTARRS)	16.94	0.745	4.33	29.55	18.96				

life on Earth (Jablonski & Chaloner 1994) was the result of an asteroid impact, Moore & Sharma (2013) instead make the case that a cometary impact triggered Earth's most recent mass extinction. Both Pope et al. (1997) and Vickery & Melosh (1990) have argued against the impactor being a long-period comet from the Oort Cloud. Pope et al. (1997) suggested that the K–Pg impactor could have been a carbon- and water-rich short-period comet, and our results reveal several evolutionary paths that suggest the impactor could very plausibly have been a Centaur, a Scattered Disc object, even a Classical Disc member of the Edgeworth–Kuiper Belt (GCH18) turned JFC.

If the energy release from the K–Pg impact was 3×10^{23} joules, and assuming the impactor was a Centaur 13 km in diameter (Collins et al. 2008; Artemieva & Morgan 2009) with an assumed density of 1.0 g cm^{-3} , then the impact velocity would have been on the order of 22.9 km s⁻¹. Although the impact velocity would, in part, be

dependent upon the approach geometry, this velocity is significantly less than the v_{∞} of several Earth-approaching meteoroid streams with asteroidal or short-period cometary progenitors. If the impactor was a 10 km icy body, the impact velocity increases to 33.8 km s⁻¹, still less than the v_{∞} for several Earth-approaching meteoroid streams. An example is the Geminid shower. Meteoroids from the parent asteroid 3200 Phaeton approach Earth at 33.7 km s⁻¹. Shortperiod comet 8P/Tuttle is the progenitor of the Ursid shower, whose meteoroids approach Earth at 32.9 km s⁻¹.

In Fig. 4, displaying close approach geometry information for Jupiter encounters that convert Centaurs to JFCs, only 11 objects wound up events placed objects on Mars-crossing orbits, and, of those, only 6 were Earth-crossers. These are the results of single encounters, however. Apart from converting non-Earth-threatening Centaurs into terrestrial-planet-crossing JFCs, the G16 simulations have revealed various methods by which Jupiter can drive sunwards

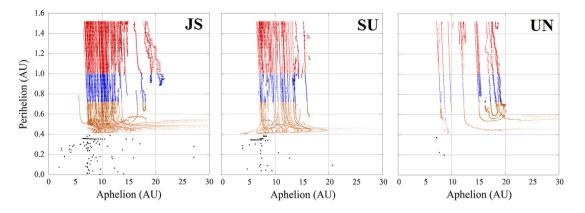


Figure 8. Similar to Fig. 1, figure is a replot/rescale of a subset of the information presented in fig. 5(a) from G16. Displayed are the Aphelion distance versus perihelion distance for particles passing through the inner Solar system (q < 1.5 au) in embryo simulations where Jupiter and Saturn are 15 Earth masses. Red points are for orbits where the perihelia fell interior to Mars, but exterior to Earth. Blue points are for orbits interior to Earth, orange points are Venus-crossers, and black points are for objects that passed interior to Mercury. The tendril-like structures are due to successions of encounters with Jupiter where particles were driven ever deeper into the inner Solar system.

the perihelion of a planetesimal with a perihelion already in the terrestrial planet region.

The Horner et al. (2004), G16, and GCH18 studies observed that although Jupiter and Saturn with their present masses can fix planetesimal aphelia at their orbital distances, in simulations with jovian cores – again, recreating the work of Wetherill (1994, 1995) who called these 'failed Jupiters' - the cores did not create JFCs. What these studies did note was that multiple encounters, even with jovian cores, can deliver planetesimals deep into the inner Solar system through a series of successive hyperbolic gravity-assiststyle passes. As with Fig. 1, Fig. 8 appeared originally in G16, and shows simulation results for a series of 100 Myr simulations where the planetary masses were the mass of the jovian embryonic cores [15 Earth masses for Jupiter and Saturn, 1 Earth mass for Uranus and Neptune (Wetherill 1994)]. The plots show the aphelion and perihelion distances for every particle that passed interior to 1.5 au in the simulations. The tendril-like structures represent successive Jupiter passes, with each encounter driving the perihelion further sunwards. As mentioned previously, we also explored the evolution of particles undergoing such a rapid series of encounters in greater detail for the full-mass simulations in GCH18.

If Saturn can create SFCs, then it is clear that a Jupiter with 30 per cent of its present mass could create JFCs as well, even given the higher encounter velocities at 5.2 au. Indeed, hints of the importance of mass are to be found in Horner & Jones (2009), where the flux of material routed into Earth-crossing orbits is strongly influenced by Jupiter's mass. As Jupiter becomes more massive, it eventually becomes capable of injecting objects to JFC orbits. The point at which Jupiter is able to create JFCs might influence the amount and nature of the planetesimals delivered to the Asteroid Belt and terrestrial planets during the late stages of planetary formation.

The G16 data set revealed another scenario by which Jupiter places Earth in harm's way. Fig. 1 displays numerous instances where particles on JFC orbits crossed interior to Earth's orbit – although only six Centaurs became Earth-crossing JFCs through single encounters with Jupiter, and none with Saturn. The data mining that produced Figs 4 and 7 were constrained to Centaur-to-JFC conversions, but if we relax those constraints, what we see in the simulations, then, is that Jupiter can literally intercept a body on an outbound trajectory, then redirect it back towards the Sun. In GCH18, we reported 4665 instances of encounters where particles with perihelia exterior to the asteroid belt passed into Jupiter's realm, and their orbits were modified such that their egress perihelia were interior to the outer edge of the Asteroid Belt. In that work, we also identified 492 such encounters involving the planet Saturn.

That geometry is depicted in Fig. 9. The particle enters Jupiter's sphere of influence on the sunward side, it is captured into a high-deflection encounter, and exits in a tighter orbit with its aphelion fixed at Jupiter. In encounters such as this, Jupiter drives the perihelia of particles, many already JFCs, sunwards. Although this geometry is a subset of those discussed previously, it occurs with enough frequency in the simulations to warrant special examination.

Encounters of this nature at Saturn are implied by Fig. 7, with the most likely ingress points being between 270° and 0° , and the most likely egress points between 60° and 100° in the sun-centred ecliptic frame. This geometry allows bodies to be handed down for low-velocity encounters with planets closer to the Sun. For particles that have Saturn encounters leaving them with perihelia near in the vicinity of Jupiter, this results in the particles approaching Jupiter in a 'tail chase' geometry. Those that encounter Jupiter would do so in the direction antiparallel to Jupiter's velocity – i.e. at a low relative velocity – and would be easy to capture and redirect.

These results show that, in the conversion regarding what type of object slammed into Earth 66 Myr ago, inciting the K–Pg extinction, there is another class of object worth greater consideration. Galiazzo, Silber & Dvorak (2018) concluded that we may be in ever-present jeopardy from Centaurs, and that one cannot exclude a Centaur as the K–Pg impactor. Expanding on that, Centaurs that do threaten Earth may first be cast into JFC orbits, since GCH18 made the case that Neptune-approaching scattered disc objects, Centaurs, and JFCs were dynamically indistinct populations, with planetes-imals switching categories many times over 100 Myr simulations. The results presented here and in GCH18 argue that a body in a JFC orbit must be considered as a likely candidate as the K–Pg impactor.

It is a cosmic irony that the G16 study that generated the data set analysed in this work set out to recreate the 1994 work of Wetherill, often trumpeted as the foundation of the 'Jupiter the Shield' myth. Instead, our study shows that Jupiter and Saturn are reasonably efficient at turning Centaurs into JFCs and SFCs with perihelia in the Asteroid Belt or terrestrial planet region. Given that

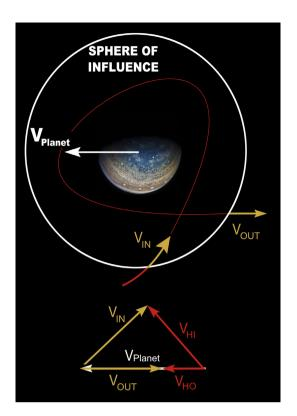


Figure 9. An idealized illustration of another manifestation of the process by which a Centaur is converted into a JFC or SFC, or how a planetesimal, with a perihelion interior to Jupiter, can encounter Jupiter and have its perihelion driven sunward. The reference frame is Sun-centered ecliptic, with the Sun on the *-y-axis*. The planetesimal encounters Jupiter's sphere of influence, undergoes a high-deflection encounter – or even a long-term temporary capture, performing at least one full orbit of Jupiter – and exits as shown. In the vector diagram describing the encounter beneath, the particle enters Jupiter's sphere of influence at any point, and would be moving nearly parallel to Jupiter upon exit from the close approach, but much slower in the heliocentric frame. This fixes the point where the particle leaves Jupiter's sphere of influence as the particle's new aphelion. The vector diagram beneath shows how $v_{\rm HI} < v_{\rm HO}$, leaving the particle in a more tightly bound orbit (or $\Delta a < 0$). Image Credit: NASA/JPL-Caltech/SwRI/MSSS.

these processes are ongoing, we conclude that, far from being a shield, Jupiter 'targets' Earth and the terrestrial planets by placing non-Earth-threatening Centaurs into short-period orbits where they have frequent opportunities to impact terrestrial planets. In short, Centaurs and Neptune-approaching Scattered Disc objects – even a small fraction of Edgeworth–Kuiper belt objects – all have the potential to become K–Pg-type impactors. Not only could this process have played a role in shaping the directions that life evolved on Earth, it will almost certainly impact terrestrial life in the future.

9 CONCLUSION

Centaurs, and other icy objects, can migrate from beyond Saturn and Uranus, even from the Scattered Disc, to encounter Jupiter. In our simulations Jupiter repeatedly captures Centaurs that pass into its gravitational sphere of influence into long-term encounters – even temporary captures – over a wide range of initial encounter relative velocities. The magnitude and orientation of the velocity vector when the objects leave Jupiter's sphere of influence determines if the object has been placed into a JFC orbit post-encounter. Simple statistics of successful Centaur to JFC conversions support this model. Not only do our simulations suggest that Saturn can also place Centaurs into orbits with aphelia at Saturn, and perihelia interior to Jupiter, several such objects – which we dub 'Saturn Family Comets' or SFCs, had already been discovered in such orbits but not recognized as a family until now. Given the ability of Jupiter and Saturn to place planetesimals into Earth-crossing JFC and SFC orbits and given the result from GCH18 that the Centaurs and Scattered Disc appear to be dynamically indistinct – the Centaurs and Scattered Disc objects are all potentially K–Pgtype impactors. The impact threat to Earth from Centaurs and Scattered Disc objects is both ongoing and permanent. Further, the mechanisms described in this paper may have resulted in other terrestrial planet impacts that occurred in the early days of the Solar system.

ACKNOWLEDGEMENTS

The authors thank Philip Sharp for allowing some of the simulations presented in this study to run on the University of Auckland Math Department computer network. We would also like to thank reviewer Julio A. Fernández for his helpful comments. A portion of this work was conducted at the U.S. Military Academy, West Point, NY, and part at the Jet Propulsion Laboratory, California Institute of Technology, under contract to NASA. U.S. Government sponsorship acknowledged. The views expressed in this article are those of the authors and do not reflect the official policy or position of the Department of the Army or Department of Defense.

REFERENCES

- Alvarez L. W., Alvarez W., Asaro F., Michel H. V., 1980, Science, 208, 1095
- Artemieva N., Morgan J., 2009, Icarus, 201, 768
- Bailey M. E., Malhotra R., 2009, Icarus, 203, 155
- Brouwer D., 1937, AJ, 46, 149
- Chodas P. W., Yeomans D. K., 1996, in Noll K., WEaver H., Feldman P., eds, IAU Colloquium 156 (Space Telescope Science Institute Symposium Series), Vol. 156. Cambridge University Press, Cambridge, p. 1
- Collins G. S., Morgan J., Barton P., Christeson G. L., Gulick S., Urrutia J., Warner M., Wünnemann K., 2008, Earth Planet. Sci. Lett., 270, 221
- Danby J. M. A., 1988, Fundamentals of Celestial Mechanics, 2nd ed. Willmann-Bell, Richmond, VA
- Duncan M. J., Levison H. F., 1997, Science, 276, 1670
- Fernández J. A., Helal M., Gallardo T., 2018, Planet. Space Sci., 158, 6
- Galiazzo M. A., Silber E. A., Dvorak R., 2019, MNRAS, 482, 771
- Gandomi A., Haider M., 2015, Int. J. Inf. Manage., 35, 137
- Grazier K. R., 2016, Astrobiology, 16, 23 (G16)
- Grazier K. R., Newman W. I., Kaula W. M., Hyman J. M., 1999, Icarus, 140, 341
- Grazier K. R. et al., 2005a, ANZIAM J., 46, C1086
- Grazier K. R. et al., 2005b, ANZIAM J., 46, C101
- Grazier K. R., Newman W. I., Sharp P. W., 2013, AJ, 145, 112
- Grazier K. R., Castillo-Rogez J. C., Sharp P. W., 2014, Icarus, 232, 13
- Grazier K. R., Castillo-Rogez J. C., Horner J., 2018, AJ, 156, 232 (GCH18)
- Hammel H.B. et al., 1995, Science, 267, 1288
- Holman M. J., Wisdom J., 1993, AJ, 105, 1987
- Horner J., Jones B. W., 2008, Int. J. Astrobiol., 7, 251
- Horner J., Jones B. W., 2009, Int. J. Astrobiol., 8, 75
- Horner J., Evans N. W., Bailey M. E., 2004, MNRAS, 354, 798
- Horner J., Jones B. W., Chambers J., 2010, Int. J. Astrobiol, 9, 1
- Jablonski D., Chaloner W. G., 1994, Phil. Trans. R. Soc., 344, 11
- Labrinidis A., Jagadish H. V., 2012, Proceedings of the VLDB Endowment, Vol. 5, p. 2032
- Lewis A. R., Quinn T., Kaib N. A., 2013, AJ, 146, 16
- Levison H. F., Duncan M. J., 1997, Icarus, 127, 13

- Moore J. R., Sharma M., 2013, LPI Contrib., 1719, 2431
- Öpik E. J., 1971, Ir. Astron. J., 10, 35
- Pope K. O., Baines K. H., Ocampo A. C., Ivanov B. A., 1997, J. Geophys. Res., 102, 21645
- Rickman H., Malmort A. M., 1981, A&A, 102, 165
- Sarid G., Volk K., Steckloff J. K. , Harris W., Womack M., Woodney L. M., 2018, AJ Letters, 883, 1
- Störmer C., 1907, Arch. Sci. Phys. Nat, 24, 5
- Tancredi G., Lindgren M., Rickman H., 1990, A&A, 239, 375
- Vickery A. M., Melosh H. J., 1990, in Sharpton V.L., Ward P.D., eds, Global Catastrophes in Earth History: An Interdisciplinary Conference

on Impacts, Volcanism, and Mass Mortality. Geological Society of America, Boulder, CO, USA

- Volk K., Malhotra R., 2008, ApJ, 687, 714
- Ward P.D., Brownlee D., 2000, Rare Earth: Why Complex Life is Uncommon in the Universe. Copernicus Books, New York, p. 235
- Wetherill G. W., 1994, Ap&SS, 212, 23
- Wetherill G. W., 1995, Nature 373, 470
- Wilson H. C., 1909, Pop. Astron., 17, 629

This paper has been typeset from a Microsoft Word file prepared by the author.